

JOBST®
FARROWWRAP
RANGE FOR
LOWER LIMB
OEDEMA



## THE EASY CHOICE TO SUPPORT PATIENT SELF-CARE AND EMPOWERMENT

Give your patients the tools they need to better manage their swelling and respond confidently to fluctuating oedema levels, with a solution that takes the guesswork out of applying compression safely.

JOBST® FarrowWrap® garments are a range of adjustable compression devices that are available in a variety of styles, fabrics, sizes and compression classes. Made with durable materials, they are designed to help reduce limb swelling and maintain volume reductions, as well as promote healing of venous leg ulcers. They are designed to provide the same strong support as multi-layer bandaging but in a simplified, intuitive design.



Overlapping bands replicate the principles of multi-layer bandaging.

### Apply and adjust confidently

JOBST® FarrowWrap® was engineered for easy application and can offer all the benefits of multi-layer bandaging without the complexity of application. The overlapping material supports consistent self-application without the need for specialised intervention by health care providers. The overlap provides the support needed to efficiently control oedema and help reduce the risk of swelling forming between the bands.



## THE JOBST® FarrowWrap®

### **Product Range**

#### LITE



20-30 mmHg

Indicated for mild to moderate chronic oedema/lymphoedema

A double laminated fabric suitable for mild to moderate compression needs, making it especially suitable for palliative and paediatric patients. The fabric is both durable and breathable.

- Conforms to limb shape
- Good choice for patients who have neuropathy or peripheral vascular disease (PVD)
- Recommended for paediatric patients
- Suitable for sensitive skin and as such palliative care patients
- Machine washable and can be tumble dried on low heat

#### **STRONG**



Indicated for moderate to severe chronic oedema/lymphoedema with a good limb shape

Premium fabric with strong compression and soft inner layer suitable for patients with a good limb shape and moderate to severe oedema.

- Less rigid than CLASSIC
- Contoured bands conform to the limb and resist sliding
- Highly breathable and durable
- Suitable for minor skin folds and distortion
- Material less likely to pill or fray
- Machine washable and can be tumble dried on low heat

30-40 mmHg

#### **CLASSIC**



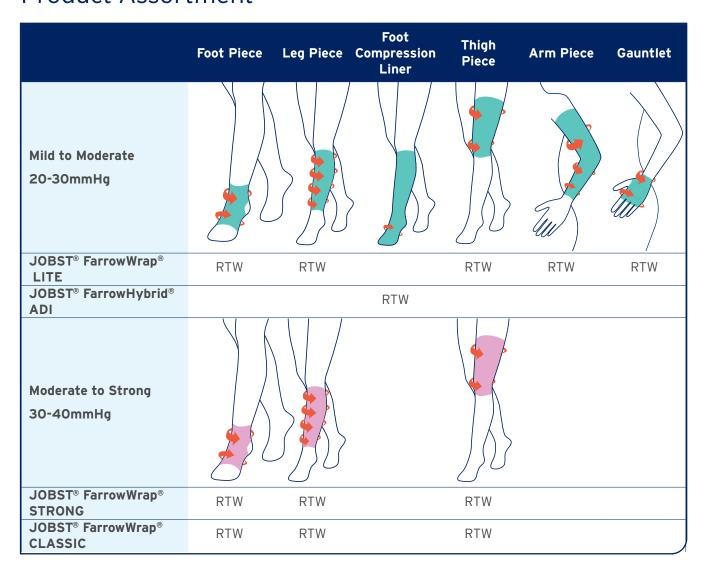
30-40 mmHg

Indicated for moderate to severe chronic oedema/lymphoedema

The original material that has been clinically proven over many years of use on thousands of patients worldwide. The rigid nature of the material offers performance beyond the compression range making it excellent for patients with moderate to severe compression levels.

- Suitable for oedema with skin folds and irregular limb shapes
- Durable, rigid fabric with a comfortable feel
- Reinforced spine for easier donning
- Less likely to roll down and will not work into skin folds
- Hand wash only and lay flat to dry

### **Product Assortment**



RTW: Ready-To-Wear

	Leg Piece	Arm orLeg Piece	Toe Cap/Glove
Liners and accessories			
JOBST® FarrowWrap® LITE			RTW
JOBST® FarrowWrap® GarmentGrip™ Roll	RTW	RTW	



## **EASY-TO-USE COMPRESSION SOLUTIONS**HELP TO PROMOTE INDEPENDENT SELF-CARE

Compression therapy is a vital component in the management of chronic swelling from venous and lymphatic conditions. Conventional treatment focuses on reducing symptoms with multi-layer bandaging.

For certain patients, this management system can be difficult to maintain independently. It is therefore important to offer these patients suitable compression solutions that are efficient and easy-to-use, to help improve therapy outcomes and empower patients to confidently care for their own needs.

### Choosing the right compression¹:



Easy to apply and remove



Is comfortable for the patient and stays in place



Offers variety in patient choice



Delivers therapeutic compression and has high stiffness



Is aesthetically acceptable

<sup>&</sup>lt;sup>1</sup>Harding, K., Dowsett, C., Flas, L et al. Simplifying venous leg ulcer management: consensus recommendations. Wounds International, 2015. https://tinyurl.com/jrxfcrj (accessed 26 February 2017). Properties of an ideal compression system.

# INNOVATIVE SOLUTIONS DESIGNED FOR IMPROVED SELF-CARE: **ADJUSTABLE COMPRESSION DEVICES**

Give your patients the choice and variety needed to take control of their own care and support them to achieve better therapy outcomes with adjustable compression devices.

In oedema management, adjustable compression devices (or compression wraps) can be used as a first-choice treatment option and offer an alternative to multi-layer bandaging or hosiery.

JOBST® FarrowWrap has short-stretch properties similar to multi layering bandaging, delivering low resting pressure and a high working pressure.

They have similar short-stretch properties to multi-layer bandaging in that they have low resting pressure and a high working pressure. As a result, they may create peak pressures that produce a massaging effect and stimulate lymph flow. JOBST® FarrowWrap are designed for easy use, enabling patient to independently apply and adjust the compression according to their needs and tolerance.

## Which of your patients would benefit from **JOBST® FarrowWrap?**



#### **OEDEMA**

Patients with swelling resulting from lymphoedema and venous oedema:

- With fluctuations in limb swelling
- In decongestive and/or maintenance phases







## LARGER BODY SIZES

Patients unable to don or unsuitable for compression garments/ bandages through:

- Severe obesity
- Overweight or larger body sizes
- Irregular shape of limbs
- Skin folds and lobules

#### VENOUS LEG ULCER

Patients with open lesions between the knee and the ankle:

- Most common type of leg ulcer, accounting for more than 90% of all cases
- Can develop after a minor injury, where persistently high pressure in the veins of the legs has damaged the skin

## PHYSICAL LIMITATIONS

Patients unable to apply or remove compression hosiery/bandaging due to:

- Arthritis or weak hand strength
- Back problems
- Sensitive or fragile skin at risk of breakdown

## JOBST® FarrowWrap® FOOT PIECE





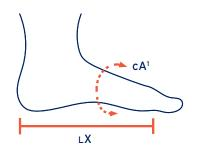


**STRONG Foot Piece** 



**CLASSIC Foot Piece** 

## How to measure RTW Foot Piece size chart



	XSmall	Small	Medium	Large	XLarge
Ready-to-wear p	ieces				
A <sup>1</sup> Mid-foot	22 - 24 cm	25 - 27 cm	28 - 30 cm	31 - 34 cm	35 - 40 cm
X Regular	15 - 17 cm	16 - 19 cm	18 - 20 cm	19 - 22 cm	21 - 24 cm
X Long	18 - 20 cm	20 - 22 cm	21 - 23 cm	23 - 25 cm	25 - 27 cm

The length is measured from the most posterior aspect of the heel to the base of the 5th toe.

The midfoot measurement is a circumferential measurement taken at the midfoot point

	Ref - No.	Size	Length	Colour
JOBST® FarrowWrap®	Lite (20-30mmHg) F	oot Piece		
	76652-05	XSmall	Regular	Tan
	76652-06	Small	Regular	Tan
	76652-07	Medium	Regular	Tan
	76652-08	Large	Regular	Tan
	76652-09	XLarge	Regular	Tan
	76652-00	XSmall	Long	Tan
<b>→ → → → → → →</b>	76652-01	Small	Long	Tan
	76652-02	Medium	Long	Tan
	76652-03	Large	Long	Tan
	76652-04	XLarge	Long	Tan
JOBST® FarrowWrap®	Strong (30-40mmHg	j) Foot Piece		
	76646-04	XSmall	Regular	Tan
	76646-05	Small	Regular	Tan
	76646-06	Medium	Regular	Tan
	76646-07	Large	Regular	Tan
	76646-08	XLarge	Regular	Tan
	76646-09	XSmall	Long	Tan
<b>&gt;</b> } / (	76646-00	Small	Long	Tan
	76646-01	Medium	Long	Tan
	76646-02	Large	Long	Tan
	76646-03	XLarge	Long	Tan
JOBST® FarrowWrap®	Classic (30-40mmH	g) Foot Piece		
	76656-05	XSmall	Regular	Tan
	76656-06	Small	Regular	Tan
	76656-07	Medium	Regular	Tan
	76656-08	Large	Regular	Tan
	76656-09	XLarge	Regular	Tan
	76656-00	XSmall	Long	Tan
	76656-01	Small	Long	Tan
	76656-02	Medium	Long	Tan
	76656-03	Large	Long	Tan
	76656-04	XLarge	Long	Tan

## JOBST® FarrowWrap® TOE CAP

Ready-to-wear Toe Cap which can be worn on either right or left foot.

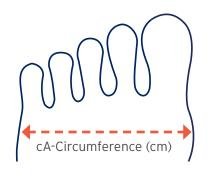
Fine seams, with ultra thin fabric, allows air to pass to enhance patient comfort.

The toes can be easily trimmed with scissors to exactly the required length.

#### Measurement Table

Size	cA
XSmall	20 - 22 cm
Small	22 - 24 cm
Medium	24 - 26 cm
Large	26 - 28 cm

Size	Product Code	Compression	Colour
XSmall	72947-00	20-30 mmHg	Beige
Small	72947-01	20-30 mmHg	Beige
Medium	72947-02	20-30 mmHg	Beige
Large	72947-03	20-30 mmHg	Beige







## JOBST® FarrowWrap® LEG PIECE



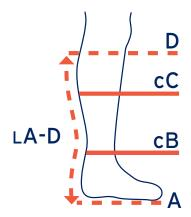




**STRONG Leg Piece** 



**CLASSIC Leg Piece** 



How to measure

RTW Leg Piece size chart

		XSmall	Small	Medium	Large	XLarge
Ready-to-wear pieces						
C Cal	f	36 - 43 cm	42 - 50 cm	48 - 58 cm	53 - 63 cm	58 - 68 cm
B An	kle	21 - 25 cm	25 - 30 cm	30 - 36 cm	36 - 42 cm	42 - 50 cm
A-D Re	gular	35 - 39 cm	37 - 41 cm	39 - 43 cm	41 - 45 cm	42 - 46 cm
A-D Tal	1	40 - 44 cm	42 - 46 cm	44 - 48 cm	46 - 50 cm	47 - 51 cm

Length A-D = Floor to 2 finger widths below crease of knee. Measure posteriorly following contour of leg.

Calf circumference taken at the widest part of the calf- this will be measure C. Ankle circumference taken at the narrowest part of the ankle- this will be measure B

	Ref - No.	Size	Length	Colour
JOBST® FarrowWrap®	Lite (20-30mmHg) L	eg Piece		
	76654-00	XSmall	Regular	Tan
	76654-01	Small	Regular	Tan
<b>&gt;</b>	76654-02	Medium	Regular	Tan
	76654-03	Large	Regular	Tan
	76654-04	XLarge	Regular	Tan
	76654-05	XSmall	Tall	Tan
170	76654-06	Small	Tall	Tan
	76654-07	Medium	Tall	Tan
	76654-08	Large	Tall	Tan
	76654-09	XLarge	Tall	Tan
JOBST® FarrowWrap®	Strong (30-40mmHg	g) Leg Piece		
	76648-00	XSmall	Regular	Tan
	76648-01	Small	Regular	Tan
<b>→</b> }\	76648-02	Medium	Regular	Tan
<b>₽ ?</b> \	76648-03	Large	Regular	Tan
	76648-04	XLarge	Regular	Tan
	76648-05	XSmall	Tall	Tan
///	76648-06	Small	Tall	Tan
	76648-07	Medium	Tall	Tan
	76648-08	Large	Tall	Tan
	76648-09	XLarge	Tall	Tan
JOBST® FarrowWrap®	Classic (30-40mmH	g) Leg Piece		
	76657-00	XSmall	Regular	Tan
	76657-01	Small	Regular	Tan
	76657-02	Medium	Regular	Tan
	76657-03	Large	Regular	Tan
	76657-04	XLarge	Regular	Tan
	76657-05	XSmall	Tall	Tan
170	76657-06	Small	Tall	Tan
	76657-07	Medium	Tall	Tan
	76657-08	Large	Tall	Tan
	76657-09	XLarge	Tall	Tan

## JOBST® FarrowWrap® KNEE PIECE

### **Lower Extremity**





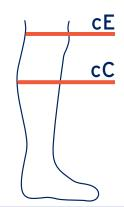
Adjustable Knee Piece, easy to apply & comfortable to wear.

Can be worn in combination with JOBST® FarrowWrap® Leg Pieces and Thigh Pieces, or as a single unit (e.g. in combination with an Elvarex knee high stocking)

Available in two fabrics: LITE and STRONG



RTW Knee Piece size chart



	XSmall	Small	Medium	Large	XLarge
5 cm above patella	47 - 52 cm	53 - 59 cm	60 - 66 cm	67 - 73 cm	74 - 80 cm
Calf	36 - 43 cm	42 - 50 cm	48 - 58 cm	53 - 63 cm	58 - 68 cm

The patient needs to be measured at two points, C (widest calf) and E.

	Ref - No.	Size	Colour
JOBST® FarrowWrap® Lite (20-	30mmHg) Knee Piece		
	73367-00	XSmall	Tan
	73367-01	Small	Tan
	73367-02	Medium	Tan
	73367-03	Large	Tan
	73367-04	XLarge	Tan
JOBST® FarrowWrap® Strong (3	30-40mmHg) Knee Piece		
	73368-00	XSmall	Tan
	73368-01	Small	Tan
	73368-02	Medium	Tan
	73368-03	Large	Tan
	73368-04	XLarge	Tan



## JOBST® FarrowWrap® THIGH PIECE



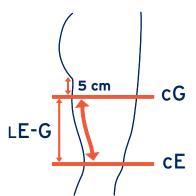
**LITE Thigh Piece** 



**STRONG Thigh Piece** 



**CLASSIC Thigh Piece** 



How to measure

RTW Thigh Piece size chart

		XSmall	Small	Medium	Large	XLarge	
Read	Ready-to-wear pieces						
G	Groin	60 - 70 cm	65 - 75 cm	70 - 80 cm	75 - 90 cm	85 - 100 cm	
Ε	Above Knee	47 - 52 cm	53 - 59 cm	60 - 66 cm	67 - 73 cm	74 - 80 cm	
E-G	Short	16 - 20 cm					
E-G	Regular	21 - 26 cm					
E-G	Tall	27 - 31 cm					

There are three measurements required for the Thigh Piece.

Above knee circumference - measure 5cm above the knee, this is your E measure

Groin circumference - measure at the gluteal fold (where the buttock meets the leg), this will be your G measure

Thigh length - measure the length of the thigh medially (inside leg) between E and G following the contour of the leg, this will be your EG measure

	Ref - No.	Size	Length	Colour
JOBST® FarrowWrap®			Length	Colodi
		·	Chaut	Tan
	76655-05	XSmall	Short	Tan
	76655-06	Small	Short	Tan
	76655-07	Medium	Short	Tan _
	76655-08	Large	Short	Tan _
	76655-09	XLarge	Short	Tan
	76655-00	XSmall	Regular	Tan
	76655-01	Small	Regular	Tan
	76655-02	Medium	Regular	Tan
	76655-03	Large	Regular	Tan
	76655-04	XLarge	Regular	Tan
	76655-10	XSmall	Tall	Tan
	76655-11	Small	Tall	Tan
	76655-12	Medium	Tall	Tan
	76655-13	Large	Tall	Tan
	76655-14	XLarge	Tall	Tan
JOBST® FarrowWrap®	Strong (30-40mmHg	) Thigh Piece		
	76649-05	XSmall	Short	Tan
	76649-06	Small	Short	Tan
	76649-07	Medium	Short	Tan
	76649-08	Large	Short	Tan
	76649-09	XLarge	Short	Tan
	76649-00	XSmall	Regular	Tan
	76649-01	Small	Regular	Tan
	76649-02	Medium	Regular	Tan
	76649-03	Large	Regular	Tan
	76649-04	XLarge	Regular	Tan
	76649-10	XSmall	Tall	Tan
	76649-11	Small	Tall	Tan
/ ) / )	76649-12	Medium	Tall	Tan
	76649-13	Large	Tall	Tan
	76649-14	XLarge	Tall	Tan
JOBST® FarrowWrap®	Classic (30-40mmH	g) Thigh Piece		
	76658-06	XSmall	Short	Tan
	76658-07	Small	Short	Tan
	76658-08	Medium	Short	Tan
	76658-09	Large	Short	Tan
	76658-10	XLarge	Short	Tan
	76658-00	XSmall	Regular	Tan
\ \ \ \ \ \ \ \ \ \ \ \ \ \ \ \ \ \ \	76658-01	Small	Regular	Tan _
	76658-02	Medium	Regular	Tan
	76658-03	Large	Regular	Tan
	76658-04	XLarge	Regular	Tan
	76658-12	XSmall	Tall	Tan
	76658-13	Small	Tall	Tan
/ / /	76658-14	Medium	Tall	Tan
	76658-15	Large	Tall	Tan
	76658-16	XLarge	Tall	Tan

## JOBST® FarrowWrap® LINERS & ACCESSORIES

#### Liners



FarrowHybrid® is a patented foot compression garment that provides compression in the foot up to the ankle.

- 20-30mmHg Compression
- From the ankle and above, it serves as a liner
- Available in standard and wide sizes
- Great alternative to a Foot Piece
- Low profile, easily fits into a shoe

	Small	Medium	Large	XLarge
Male Shoe Size	3 - 6	7 - 9	10 - 12	13 - 15
Female Shoe Size	4 - 7	8 - 10	11 - 13	14 - 16

Note the maximum calf circumference for Hybrid Liners is 60 cm

#### **Hybrid Liners**

Measure the mid-foot A circumference. Two mid-foot sizes available: 20-27 cm (regular foot) and 28-35 cm (wide foot). Request the patient's shoe size (US Sizing).

#### **Accessories**

Ref - No.	Size	Style	Limb	Colour				
JOBST® Accessories (20-30mmHg)								
76672-00	14 cm X 80 cm	GarmentGrip	Thigh	Beige				
76672-01	14 cm X 120 cm	GarmentGrip	Thigh Long	Beige				
76672-03	20 cm X 120 cm	GarmentGrip	Wide	Beige				
76672-04	30 cm X 150 cm	GarmentGrip	Extra Wide	Beige				
76672-02	14 cm X 550 cm	GarmentGrip	Extra Long	Beige				
76673-00	10 cm X 150 cm	Farrow Short Stretch		Beige				
76673-01	8 cm X 150 cm	Farrow Short Stretch		Beige				

JOBST® Farrow GarmentGrip can be cut to size to fit the shape and contour of the body and VELCRO® brand hook-and-loop fasteners can be added to secure in place. For triangular shaped legs, it is recommended to be worn over the leg Piece to secure the wrap system in place.

JOBST® Farrow GarmentGrip is washable and therefore reusable. It is available for the upper and lower limb in differing roll lengths and extra wide widths and can also be used to manage mid-line oedema.

TIP: On triangular shaped legs we recommend JOBST® Farrow Garment Grip be worn over our Leg Piece to help hold the garment in place

### **Hybrid Liners**

Ref - No.	Fabric	Size	Female shoe size	Male shoe size	Colour	Mid-foot Circumference regular or wide
JOBST® Knee High Liner (20-30mmHg)						Regular
76664-00	Hybrid ADI	Small	US Female Shoe 4 - 7	US Male Shoe 3 - 6	Beige	Mid-foot 20 - 27 cm
76664-01	Hybrid ADI	Medium	US Female Shoe 8 - 10	US Male Shoe 7 - 9	Beige	Mid-foot 20 - 27 cm
76664-02	Hybrid ADI	Large	US Female Shoe 11 - 13	US Male Shoe 10 - 12	Beige	Mid-foot 20 - 27 cm
76664-03	Hybrid ADI	XLarge	US Female Shoe 14 - 16	US Male Shoe 13 - 15	Beige	Mid-foot 20 - 27 cm
JOBST® Knee High Liner (20-30mmHg) Wide						Wide
76664-12	Hybrid ADI	Small	US Female Shoe 4 - 7	US Male Shoe 3 - 6	Beige	Mid-foot 28 - 35 cm
76664-13	Hybrid ADI	Medium	US Female Shoe 8 - 10	US Male Shoe 7 - 9	Beige	Mid-foot 28 - 35 cm
76664-14	Hybrid ADI	Large	US Female Shoe 11 - 13	US Male Shoe 10 - 12	Beige	Mid-foot 28 - 35 cm
76664-15	Hybrid ADI	XLarge	US Female Shoe 14 - 16	US Male Shoe 13 - 15	Beige	Mid-foot 28 - 35 cm
JOBST® Knee High Liner (20-30mmHg)						Wide
76664-16	Hybrid ADI	Small	US Female Shoe 4 - 7	US Male Shoe 3 - 6	Black	Mid-foot 28 - 35 cm
76664-17	Hybrid ADI	Medium	US Female Shoe 8 - 10	US Male Shoe 7 - 9	Black	Mid-foot 28 - 35 cm
76664-18	Hybrid ADI	Large	US Female Shoe 11 - 13	US Male Shoe 10 - 12	Black	Mid-foot 28 - 35 cm
76664-19	Hybrid ADI	XLarge	US Female Shoe 14 - 16	US Male Shoe 13 - 15	Black	Mid-foot 28 - 35 cm

<sup>•</sup>Calf circumference up to 60 cm

### **Lower Limb Liners**

Ref - No.	Open/Closed Toe	Size	Calf Circumference	Colour
JOBST® Knee High	Regular			
76666-21	Closed Toe	Standard	Up to 58 cm calf	Beige
76666-22	Closed Toe	Wide	52 - 70 cm calf	Beige
76669-00	Open Toe	Small	< 40 cm calf	Beige
76669-02	Open Toe	Medium	40 - 70 cm calf	Beige
76669-04	Open Toe	Large	70 - 120 cm calf	Beige
JOBST® Thigh Hig	Wide			
76670-00	Open Toe	Small	< 40 cm calf	Beige
76670-02	Open Toe	Medium	40 - 70 cm calf	Beige
76670-04	Open Toe	Large	70 - 120 cm calf	Beige

## FarrowWrap® FOOT PIECE APPLICATION TECHNIQUES

Applicable for the following fabrics

- JOBST® FarrowWrap® Lite
- JOBST® FarrowWrap® Strong
- JOBST® FarrowWrap® Classic





Apply a liner. Either the open toe Soft Liner (white) or the closed toe Liner (beige).

With the Soft Liner, ensure you extend the fabric past the toes distally and past the knee proximally to allow sufficient fabric to fold back over the wraps once they have been applied. Unwrap the Foot Piece and lay it on the floor with the hole for the heel closest to you.



Place the foot on top of the Foot Piece, resting the heel over the hole in the Foot Piece.



To secure the foot, hold the Foot Piece flap closest to the toes on each side and pull both sides over the top of the foot to the opposite side. Apply at or near end stretch with the VELCRO®.

Now apply the remaining flap (the one closest to the ankle) in the same manner.



After securing the forefoot, hold one side of the ankle band and pull it over the top of the mid-foot to the opposite side and secure it in place at or near end stretch.



Repeat the same step with the other half of the ankle band on the opposite side.

When removing the Foot Piece, fold the VELCRO® over on itself and back on the same band.



Care instructions
(Strong and Lite fabric):
Machine wash in cold water
with a mild detergent, tumble
dry with no heat, do not iron,
do not dry clean.

### Care instructions (Classic fabric):

Hand wash in cold water with mild detergent, lay flat to dry, do not iron, do not dry clean.

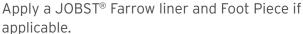
## FarrowWrap® LEG PIECE APPLICATION TECHNIQUES

Applicable for the following fabrics

- JOBST® FarrowWrap® Lite
- JOBST® FarrowWrap® Strong
- JOBST® FarrowWrap® Classic







Unwrap the Leg Piece and lay the wrap on the floor behind your leg with the label side furthest back and facing up. The shortest bands will be closer to the foot.



Grab each side of the band closest to your ankle and pull forward wrapping the band around the lowest part of the leg at or near end stretch and affix with the VELCRO®. Undo the top band before applying the second last band to ensure the final band sits over the top. If wearing a Foot Piece, the bottom band should overlap the Foot Piece.



Place the wrap with its spine positioned behind the leg starting from the ankle and finishing just below the knee.

Apply the top wrap as an anchor to hold the wrap in place. Then commence wrapping from the ankle up towards the knee.



Repeat with each band moving up the leg, smoothing out any wrinkles as you go.

Try to ensure a 50% overlap between adjacent straps.



Wash your wrap/s weekly or more often if you experience wound leakage and wash your liner every day.

Prior to any washing fold the Velcro (Stick tabs) back on themselves. This prevents the build-up of fluff keeping the tabs in good condition and easy to apply.

#### **Hand Washing**

- After folding the tabs on themselves wash with warm water - 30 degrees and a mild soap or detergent.
- Roll firmly in a towel to remove excess water.

#### **Washing Machine**

- After folding the tabs on themselves place your wraps in a laundry bag
- Wash at 30 degrees using a mild soap or detergent.

#### **Drying Your Wraps**

Dry flat and leave in a warm or shady room.



